

SCHEDULE MOST EXAMS ONLINE AT AUSRAD.COM/SCHEDULING PHONE SCHEDULING 512.453.6100

DIAGNOSTIC IMAGING Scheduling Hours: 7AM-7PM · Fax: 512.836.8869





NORTH	HOURS, DIRECTIONS & PHONE			
AUSTIN CENTER BOULEVARD & ACB BREAST IMAGING 6818 Austin Center Blvd #101, Austin, TX 78731	Open Mon-Fri 8am-5pm. Located in the Austin Surgical Plaza on the west side of MOPAC. Take the Far West exit and turn left or Austin Center Blvd, then turn right into the plaza. ARA is in the building to the left. Call the center at (512) 795-8505 .			
CEDAR PARK & CEDAR PARK BREAST IMAGING 12800 W Parmer Ln #200, Cedar Park, TX 78613	Open Mon-Fri 8am-5pm. Located one block south of Hwy 1431 at the intersection of Colonial Parkway and Parmer Ln. Call the center at (512) 485-7199 .			
GEORGETOWN 3201 South Austin Ave #105, Georgetown, TX 78626	Open Mon-Fri 8am-5pm. Located off IH 35 between Leander Rd and the southeast inner loop. Call the center at (512) 863-4648 .			
QUARRY LAKE 4515 Seton Center Parkway #105, Austin, TX 78759	Open Mon-Fri 8am-5pm. Located off Hwy 183 N off Braker Ln on the east side of Hwy 183. Turn onto Seton Center Parkway and take the first entrance on the left. The suite is located in the north lobby. Call the center at (512) 519-3402 . Please use the building's intercom system to enter for after-hours or early morning appointments.			
ROCK CREEK PLAZA 2120 North Mays St #220, Round Rock, TX 78664	Open Mon-Fri 8am-5:30pm. Located off N IH 35 on the access road north of Hwy 79 just past Texas Ave. Call the center at (512) 238-7195.			
EAST				
MANOR 12700 Lexington St #300, Manor, TX 78653	Open Mon-Fri 8am-5pm. From Hwy 290, turn north on Lexington St. The center is about a quarter-mile down on the left. Call the center at (512) 776-1158.			
SOUTH				
KYLE & KYLE BREAST IMAGING 4211 Benner Rd #100, Kyle, TX 78640	Open Mon-Fri 8am-5pm. Located on Benner Rd near the Plum Creek Golf Course. From IH 35, take exit 215 (Kyle Parkway) and go west on Kohlers Crossing for about 1.5 miles. Turn left on Benner Rd. Call the center at (512) 776-1150 .			
DRIPPING SPRINGS 170 Benney Ln #101, Dripping Springs, TX 78620	Open Mon-Fri 8am-4:30pm. Located off Hwy 290. Turn on Mighty Tiger Trail then turn right on Benney Ln. Call the center at (512) 776-1176.			
SAN MARCOS 1348-B Texas 123 South, San Marcos, TX 78666	Open Mon-Fri 8am-5pm. From IH 35, take the Seguin exit and drive east for about a mile. The center is located just past Riley's Transmission. Call the center at (512) 519-3431.			
SOUTHWOOD 1701 W Ben White Blvd #170, Austin, TX 78704	Open Mon-Fri 8am-5pm. Located on the south access road off Ben White Blvd (Hwy 290/71) between Menchaca Rd and South 1st St. Call the center at (512) 428-9090 . Please use the building's intercom system to enter for after-hours or early morning appointments.			
WILLIAM CANNON 2501 W William Cannon Dr, Bldg. 5 Austin, TX 78745	Open Mon-Fri 8am-5pm. Located on the south side of W William Cannon Dr between Westgate Blvd and Menchaca Rd in the Stonegate One complex, building 5. Call the center at (512) 346-7311 . Please use the building's intercom system to enter for after-hours or early morning appointments.			
WEST				
VILLAGE 5625 Eiger Rd #165, Austin, TX 78735	Open Mon-Fri 8am-5pm. Located off Vega Ave between Southwest Parkway and W William Cannon. From Vega Ave, turn on to Eiger Rd (which loops back to Vega). Turn into the Southwest Medical Village complex. Call the center at (512) 519-3474 .			
WESTLAKE 5656 Bee Caves Rd, Bldg. H, #200, Austin, TX 78746	Open Mon-Fri 8am-5pm. Located in the Westlake Medical Center Complex, just east of Loop 360 at Bee Caves Rd. Call the center at (512) 328-4984.			
WILSON PARKE 11714 Wilson Parke Ave #175, Austin, TX 78726	Open Mon-Fri 8am-5pm. Located off Hwy 620 near the Trails Shopping Center next to Austin Regional Clinic. Turn west onto Wilson Parke Ave from 620 and make the first right into the complex. Call the center at (512) 519-3457.			
CENTRAL				
MEDICAL PARK TOWER 1301 W 38th St #118, Austin, TX 78705	Open Mon-Fri 8am-5pm. Located between W 38th and W 34th on the west side of the Seton Ascension Medical Center. From N Lamar, turn west on 34th St, go past Medical Parkway and turn right into the parking lot. ARA is on the SW side of the building. Call the center at (512) 454-7380 .			
MIDTOWN / THERANOSTICS CENTER / INTERVENTIONAL RADIOLOGY CENTER 901 W 38th St #100, Austin, TX 78705	Open Mon-Fri 8am-5pm. Located on W 38th St east of N Lamar and across the street from the Austin Heart Hospital. Parking is located beside the building when you turn off 38th St. Call the center at (512) 519-3456 .			

MANAGE YOUR RADIOLOGY CARE THROUGH THE ARA PATIENT PORTAL

SCHEDULE YOUR EXAM

- (\$) **PAY YOUR BILL** or make payment arrangements.
- · Patients can schedule many exams online, including most REQUEST MEDICAL RECORDS of your ARA exams. X-ray, bone densitometry, CT, MRI, mammography, and
 - SEE EXAM REPORTS & IMAGES for ARA exams back to 2020.
- Call us at (512) 453-6100 to schedule fluoroscopy, interventional radiology, PET, or nuclear/molecular radiology exams, or any exam not listed on the scheduling portal.

ultrasound exams. Go to ausrad.com/scheduling.

- Î $\stackrel{\circ}{\Box}$
 - CREATE A PROFILE to manage your patient information.



Extended hours are available at some locations. Ask your scheduler for details.

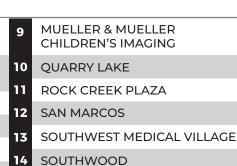
Know costs before you go with the out-of-pocket estimator tool at ausrad.com.

LOCATIONS MAP ON REVERSE


NEURO02172025

LOCATIONS & MAP

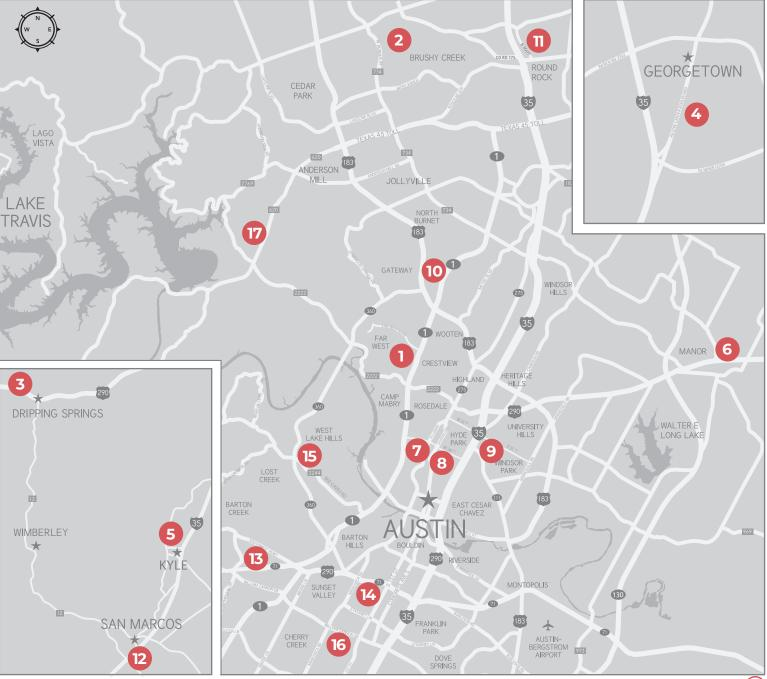
- AUSTIN CENTER BOULEVARD П 9 & ACB BREAST IMAGING **CEDAR PARK** 10 2 & CEDAR PARK BREAST IMAGING 11 3 **DRIPPING SPRINGS** 12 4 GEORGETOWN 13 5 **KYLE & KYLE BREAST IMAGING** 14
- 6 MANOR
- 7 MEDICAL PARK TOWER
- 8 MIDTOWN / THERANOSTICS /
- ⁸ INTERVENTIONAL



- 15 WESTLAKE
- 16 WILLIAM CANNON
- 17 WILSON PARKE



SCAN ME FOR LOCATIONS AND DIRECTIONS



SEE LOCATION ADDRESSES AND PHONE NUMBERS ON REVERSE



SCHEDULE MOST EXAMS ONLINE AT AUSRAD.COM/SCHEDULING PHONE SCHEDULING 512.453.6100

DIAGNOSTIC IMAGING Scheduling Hours: 7AM-7PM · Fax: 512.836.8869





PATIENT NAME Last	First	МІ	DOB (MM/DD/YY		G INFORMATION to call patient Patient to schedule		
					After hrs phone		
PATIENT PREFERRED PHONE PATIENT EMAIL					Additional report to Routine STAT		
					STAT contact cell		
DIAGNOSIS	AGNOSIS ICD 10 CODE(S)			Fax STAT cl Fax STAT cl ARA will ca findings as	 Fax STAT clinical notes to 512.977.8200. ARA will call reports only for critical or significant, unexpected findings as determined by our radiologists. 		
SPECIAL INSTRUCTIONS					reports for exams completed after 4pm will be sent the day morning.		
REFERRING PHYSICIAN	NPI	SIGNATURE	DATE ORDE	RED ARA PROVID	- DOCTOR'S OFFICE CALL LINE: 512.458.9098 ARA PROVIDER PORTAL: Health care providers can visit ausrad.com/provider-portal to order and track patient exams, view reports, and share exams online.		
INSURANCE & AUTHORIZATION #		APPT DAY	APPT T				
MRI APPOINTMENT NECESSARY CT APPOINTMENT NECESSARY							
 Brain Brain/IACs Brain MS Protocol Brain IAC Cholesteaton Pituitary Face/Skull Base Orbits TMJ Other: 	 Brachial Lumbos 	Spine Do not administer IV contrast Spine Plexus D L R acral Plexus	Sinus Compl	Guided Surgery) ocol I	 Soft Tissue Neck Cervical Spine Thoracic Spine Lumbar Spine Other: Do not administer IV contrast 		
CONTRAST & ADDITIONAL VIEWS AT DISCRETION OF RADIOLOGIST. SCREENING ORBITS WILL BE PERFORMED AS NECESSARY. MRA Intracranial (Head / Circle of Willis) Extracranial (Neck / Carotids) MRV			CONTRAST & A				
			🗖 Extracranial	Extracranial (Neck / Carotids)			
□ Intracranial			MYELOGE	RAM w/CT to fo	IOW APPOINTMENT NECESSARY		
□ Lumbar Puncture □ w pressures □ w/o	pressures	ENT NECESSARY mbar Epidural Blood Patch	CervicalThoracicLumbar	🗖 Cist	re Spine ernography er		
w lab work w/o PLEASE ATTACH LAB			UĽ	ULTRASOUND APPOINTMENT NECESSARY			
NUCLEAR RA	DIOLOGY APPOI	NTMENT NECESSARY	Soft Tissue (s		thyroid		
NUCLEAR RADIOLOGY REQUIRES A 24-HOUR CANCELLATION NOTICE Brain SPECT/CT Neurolite DaTscan SPECT/CT Scan (area)		,		,			
			BONE DENSITOMETRY APPOINTMENT NECESSARY Bone Densitometry				
Other			Bone Densito	ometry			
SEE SPECIFIC LOCATION FOR HOURS X-RAY NO APPOINTMENT NECESSARY							
T horacic	5 view 🗇 7 view 🗇 5 view 🗇 7 view 🗇 AL VIEWS AT DISCRETIO	Flex and ext only	 Pelvis SI Joints Skull 	 □ Skull for Shunt □ Shunt Series □ Other 			
For MRI and CT contrast studies, creatinine testing will be performed for patients meeting contrast screening guidelines.							



EXAMINATION INSTRUCTIONS

IVP*

- 1. The day before your exam, drink six (6) to eight (8) 8-ounce glasses of clear liquid between lunch and dinner.
- 2. The evening before your exam, eat a light dinner. Limit the meal to items such as a small sandwich, Jell-O or soup. Do not eat or drink any dairy products.
- Between 5:00 p.m. and 9:00 p.m., take two (2) Dulcolax or Bisacodyl USP tablets.
 NOTE: DO NOT TAKE DULCOLAX OR BISACODYL TABLETS WITHIN ONE HOUR OF DRINKING MILK OR TAKING ANTACID.
- 4. After midnight, DO NOT have anything else to eat until after your exam. You may drink clear liquids before your exam.

PELVIC/OB ULTRASOUND*

- 1. One hour before your exam starts, finish drinking 32 ounces of water. BLADDER MUST BE FULL FOR EXAM.
- 2. DO NOT empty bladder until after your exam.

ABDOMINAL ULTRASOUND

- 1. Morning exams: After midnight, do not have anything to eat or drink until after your exam.
- 2. Afternoon exams: Eat a LOW-FAT BREAKFAST before 8:00 a.m. (no milk, butter, cream, cheese, peanut butter), then nothing else to eat or drink before the exam.

RENAL ULTRASOUND*

- 1. Thirty (30) minutes before your exam, finish drinking 24 ounces of water.
- 2. DO NOT empty bladder until after your exam.

MAMMOGRAM

- 1. Before your exam, clean the breasts thoroughly.
- 2. DO NOT use deodorants or powders in the underarms or areas around the breasts. Rubbing alcohol can be used as an antiperspirant.
- 3. It is recommended that you wear a two-piece outfit.

СТ

You will be given preparation instructions, if any, when you schedule. They can also be sent to you by email.

*Patients on fluid restrictions should consult their physicians for instructions.